

EASTWEST PESO MONEY MARKET FUND KEY INFORMATION AND INVESTMENT DISCLOSURE STATEMENT

For the Month 30 November 2022

FUND FACTS

Classification:	Peso Money Market	Net Asset Value per Unit (NAVPU):	P114.5846
Launch Date:	1 June 2016	Total Fund NAV:	P655.943 Million
Min. Initial Investment:	P10,000	Dealing Day:	Daily, up to 12 noon
Min. Additional	P1,000	Redemption Settlement:	Next banking day from date of
Investment:			redemption
Min. Holding Period:	None	Early Redemption Charge:	Not Applicable
Applicable Tax:	20% Final Tax	Valuation:	Marked-to-Market

FEES*

Trustee Fee:	Custodianship Fee:	External Audit Fee:	Other Fees:
0.020882%	0.030547%	0.006593%	0.000092%
EastWest Bank - TAMG	LAND BANK	SGV	

^{*}Ratio of expense to the quarter's average daily net asset value.

INVESTMENT OBJECTIVE AND STRATEGY

The Fund aims to provide its participants liquidity and stable income derived from diversified portfolio of fixed income instruments. The Fund's benchmark is the Bloomberg Philippine Sovereign Bond Index Money Market.

CLIENT SUITABILITY

A client profiling process should be performed prior to participating in the Fund to guide the prospective investor if the Fund is suited to his/her investment objectives and risk tolerance. Clients are advised to read the Declaration of Trust/Plan Rules of the Fund, which may be obtained from the Trustee, before deciding to invest.

The Fund is suitable for investors who:

- Have a moderate risk appetite
- Are looking for stable income over an investment time horizon of at least thirty days

KEY RISKS AND RISK MANAGEMENT

You should not invest in this Fund if you do not understand or are not comfortable with the accompanying risks.

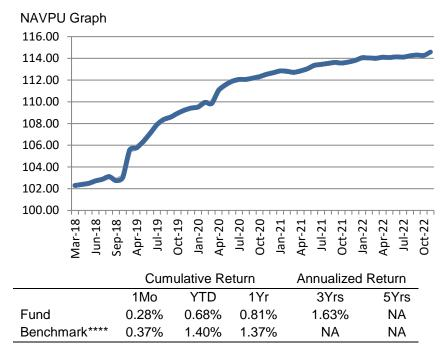
- Investors may not get back the value of their original investment upon redemption.
- The value of the Fund may rise or fall. You may lose some or all your investment depending on the performance of the underlying securities. Factors that may affect the performance of these securities include, without limitation, market risks, fluctuations in interest rates, political instability, exchange controls, changes in taxation and foreign investment policies. Some of the key risks associated with the Fund are described below:
 - Market risk Potential or actual losses arising from adverse changes in market prices of securities.
 - o Inflation risk Potential or actual loss of purchasing power arising from the inability of the Fund's return to keep in pace with the rate of increase of the prices of goods and services.
 - Credit risk Potential or actual losses arising from inability of borrower to pay principal and/or interest on deposits in a timely manner.
 - Reinvestment risk Potential or actual losses from reinvesting interest earnings at a rate lower than the original investment.

These are the principal risk factors which may affect the performance of the Fund. If you would like more information before you invest, please consult the most recent Declaration of Trust (DOT). The rights and duties of the investor are in the DOT.

• The Fund employs a risk management policy based on duration. Duration measures the sensitivity of NAVpU to interest rate movements. As interest rates rise, bond prices fall. The higher the duration, the more the NAVpU will fluctuate in relation to changes in interest rates.

FUND PERFORMANCE AND STATISTICS AS OF 30 November 2022

(Purely for reference purposes and is not a guarantee of future results)



NAVPU over the past 12 m	onths
Highest	114.6017
Lowest	113.6769
Key Statistics	
Weighted Ave.	0.40
Duration	0.40
Volatility, Past 1 Year*	0.0002496
Sharpe Ratio**	-3.03
Information Ratio***	-1.88
Top Five Holdings (%)	
RTB 5-11	43.69%
RTB 3-10	13.20%
FXTN 7-58	10.17%
RTB 3-11	7.25%

5.87%

TBILL 2.15.23

OTHER DISCLOSURES

RELATED PARTY TRANSACTIONS. The Fund has deposit placements with EastWest bank amounting to P12.40 million and a bond investment in Filinvest Land Corp amounting to P13.78 million. The investment outlets were approved by the Board of Directors. All related party transactions are conducted on a best execution and arm's length basis.

OUTLOOK AND STRATEGY. Philippine inflation rose 7.7% for the month of October its fastest pace since the 7.8% inflation print in December 2008, the inflationary spike was due to global supply shocks and the impact of the typhoon on food prices. The BSP expects inflation for the month of November to fall within 7.4% - 8.2% on higher electricity prices and agricultural items before beginning a descent in December 2022 or January 2023 on dissipating cost-push inflation shocks. The Monetary board raised rates by 75 basis points mirroring the Fed's rate hike as expected by market participants, the central bank continues to be one of the most hawkish central banks in the region in a bid to prevent a resurgence of the sharp decline in the peso. We expect yields to move upwards in the short term as the Bangko Sentral ng Pilipinas moves to anchor inflation expectations while curbing further Peso depreciation. We expect yields to move upwards in the short term as the BSP moves to anchor inflation expectations while curbing further depreciation of the peso.

PROSPECTIVE INVESTMENTS. The Fund's prospective investments may include securities issued or guaranteed by the Philippine government, tradable securities issued by financial institutions or private corporations, marketable instruments and loans that are traded in an organized exchange, bank deposits, similar collective investment vehicles subject to existing BSP regulations, and such other investment outlets/categories the BSP allow.

^{*}Volatility measures the degree to which the Fund fluctuates on a daily basis vis-à-vis its average return over a period of time.

^{**}Sharpe Ratio is used to characterize how well the return of a Fund compensates the investor for the level of risk taken. The higher the number, the better.

^{***}Information Ratio measures reward-to-risk efficiency of the portfolio relative to the benchmark. The higher the number, the higher the reward per unit of risk.

^{****}New benchmark approved in October 31, 2019



EASTWEST PESO INTERMEDIATE TERM BOND FUND KEY INFORMATION AND INVESTMENT DISCLOSURE STATEMENT

For the Month 30 November 2022

FUND FACTS

Classification:	Peso Bond Fund	Net Asset Value per Unit (NAVPU):	P2,098.3160
Launch Date:	18 February 2005	Total Fund NAV:	P133.327 million
Min. Initial Investment	P10,000	Dealing Day:	Daily, up to 12 noon
Min. Additional Investment:	P1,000	Redemption Settlement:	Next banking day from date of redemption
Min. Holding Period:	30 calendar days	Early Redemption Charge:	P500 or 0.25% of the amount withdrawn, whichever is higher
Applicable Tax:	20% Final Tax	Valuation:	Marked-to-Market

FEES*

Trustee Fee:	Custodianship Fee:	External Audit Fee:	Other Fees:
0.083419%	0.017088%	0.033660%	0.001550
EastWest Bank – TAMG	LAND BANK	SGV	ļ

^{*}Ratio of expense to the quarter's average daily net asset value.

INVESTMENT OBJECTIVE AND STRATEGY

The Fund aims to provide for its participants the potential to earn intermediate term returns higher than traditional bank deposits. The Fund maintains a total portfolio duration of more than one year to less than three years. The Fund's benchmark is the Bloomberg Philippine Sovereign Bond Index 1-3 Year.

CLIENT SUITABILITY

A client profiling process should be performed prior to participating in the Fund to guide the prospective investor if the Fund is suited to his/her investment objectives and risk tolerance. Clients are advised to read the Declaration of Trust/Plan Rules of the Fund, which may be obtained from the Trustee, before deciding to invest.

The Fund is suitable for investors who:

- Have a moderate risk appetite
- Are looking for capital growth over an investment time horizon of at least three years

KEY RISKS AND RISK MANAGEMENT

You should not invest in this Fund if you do not understand or are not comfortable with the accompanying risks.

- Investors may not get back the value of their original investment.
- The value of the Fund may rise or fall. You may lose some or all of your investment depending on the performance of
 the underlying securities. Factors that may affect the performance of these securities include, without limitation, market
 risks, fluctuations in interest rates, political instability, exchange controls, changes in taxation and foreign investment
 policies. Some of the key risks associated with the Fund are described below:
 - o Market risk Potential or actual losses arising from adverse changes in market prices of securities.
 - Liquidity risk Potential or actual losses arising from the Fund's inability to convert its assets into cash immediately at minimal cost.
- ❖ THE UIT FUND IS NOT A DEPOSIT AND IS NOT INSURED BY THE PHILIPPINE DEPOSIT INSURANCE CORPORATION (PDIC)
- ❖ THE RETURNS CANNOT BE GUARANTEED AND HISTORICAL NAVPU IS FOR ILLUSTRATION OF NAVPU MOVEMENTS / FLUCTUATIONS ONLY
- ❖ WHEN REDEEMING, THE PROCEEDS MAY BE WORTH LESS THAN THE ORIGINAL INVESTMENT AND ANY LOSSES WILL BE SOLELY FOR THE ACCOUNT OF THE CLIENT
- ❖ THE TRUSTEE IS NOT LIABLE FOR ANY LOSS UNLESS UPON WILLFUL DEFAULT, BAD FAITH OR GROSS NEGLIGENCE

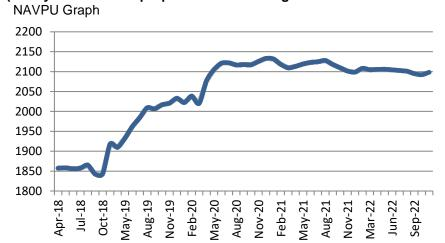
 Credit risk – Potential or actual losses arising from inability of borrower to pay principal and/or interest in a timely manner on loans, bonds and other debt securities.

These are the principal risk factors which may affect the performance of the Fund. If you would like more information before you invest, please consult the most recent Declaration of Trust (DOT). The rights and duties of the investor are in the DOT.

• The Fund employs a risk management policy based on duration. Duration measures the sensitivity of NAVPU to interest rate movements. As interest rates rise, bond prices fall. The higher the duration, the more the NAVPU will fluctuate in relation to changes in interest rates.

FUND PERFORMANCE AND STATISTICS AS OF 30 November 2022

(Purely for reference purposes and is not a guarantee of future results)



NAVPU over the past 12 months		
Highest	2,112.7952	
Lowest	2,091.7130	

Key Statistics	
Weighted Ave. Duration	0.25
Volatility, Past 1 Year*	0.000646
Sharpe Ratio**	-2.53
Information Ratio***	0.68

	Cumulative Return			Annualiz	ed Return
	1Mo	YTD	1Yr	3Yrs	5Yrs
Fund	0.29%	-0.02%	-0.15%	1.26%	2.53%
Benchmark****	0.39%	-1.62%	-1.23%	NA	NA

Top Five Holdings (%)	
RTB 5-11	51.63%
RTB 3-10	11.75%
FDC 24	6.75%
TD - Other Bank	6.03%
SMCGP 24	4.84%

^{*}Volatility measures the degree to which the Fund fluctuates on a daily basis vis-à-vis its average return over a period of time.

OTHER DISCLOSURES

RELATED PARTY TRANSACTIONS. The Fund has deposit placements with EastWest bank amounting to P1.11 million and a bond investment in Filinvest Development Corp amounting to P9 million. The investment outlets were approved by the Board of Directors. All related party transactions are conducted on a best execution and arm's length basis.

^{**}Sharpe Ratio is used to characterize how well the return of a Fund compensates the investor for the level of risk taken. The higher the number, the better.

^{***}Information Ratio measures reward-to-risk efficiency of the portfolio relative to the benchmark. The higher the number, the higher the reward per unit of risk.

^{****}New benchmark approved October 31, 2019

OUTLOOK AND STRATEGY. Philippine inflation rose 7.7% for the month of October its fastest pace since the 7.8% inflation print in December 2008, the inflationary spike was due to global supply shocks and the impact of the typhoon on food prices. The BSP expects inflation for the month of November to fall within 7.4% - 8.2% on higher electricity prices and agricultural items before beginning a descent in December 2022 or January 2023 on dissipating cost-push inflation shocks. The Monetary board raised rates by 75 basis points mirroring the Fed's rate hike as expected by market participants, the central bank continues to be one of the most hawkish central banks in the region in a bid to prevent a resurgence of the sharp decline in the peso. We expect yields to move upwards in the short term as the Bangko Sentral ng Pilipinas moves to anchor inflation expectations while curbing further Peso depreciation. We expect yields to move upwards in the short term as the BSP moves to anchor inflation expectations while curbing further depreciation of the peso.

PROSPECTIVE INVESTMENTS. The Fund's prospective investments include securities issued by or guaranteed by the Philippine government, marketable fixed income securities issued by corporations and traded in an organized exchange, securities issued by or guaranteed by any government of a foreign country or any political subdivision of a foreign country, securities issued by any supranational entity, loans traded in an organized exchange, savings and time deposits in any bank or financial institution, and other tradable investment outlets categories as the BSP may allow.



EASTWEST PESO LONG TERM BOND FUND KEY INFORMATION AND INVESTMENT DISCLOSURE STATEMENT

For the Month 30 November 2022

FUND FACTS

Classification:	Peso Bond Fund	Net Asset Value per Unit (NAVPU):	P1,562.6460
Launch Date:	1 March 2007	Total Fund NAV:	P134.169 million
Min. Initial Investment:	P50,000	Dealing Day:	Daily, up to 12 noon
Min. Additional	P1,000	Redemption Settlement:	Next banking day from date of
Investment:			redemption
Min. Holding Period:	180 calendar days	Early Redemption Charge:	P500 or 0.25% of the amount
_			withdrawn, whichever is higher.
Applicable Tax:	20% Final Tax	Valuation:	Marked-to-Market

FEES*

Trustee Fee:	Custodianship Fee:	External Audit Fee:	Other Fees:
0.083338%	0.031471%	0.033636%	0.000075%
EastWest Bank – TAMG	LAND BANK	SGV	

^{*}Ratio of expense to the quarter's average daily net asset value.

INVESTMENT OBJECTIVE AND STRATEGY

The Fund aims to provide for its participants the potential to earn higher long-term returns by investing in a diversified portfolio of deposits and tradable debt securities issued by Philippine corporations, government, and its agencies. The Fund has an average total portfolio duration of more than five years. The Fund's benchmark is the Bloomberg Philippine Sovereign Bond Index AI.

CLIENT SUITABILITY

A client profiling process should be performed prior to participating in the Fund to guide the prospective investor if the Fund is suited to his/her investment objectives and risk tolerance. Clients are advised to read the Declaration of Trust/Plan Rules of the Fund, which may be obtained from the Trustee, before deciding to invest.

The Fund is suitable for investors who:

- Have an aggressive risk appetite
- Are looking for long-term capital growth over an investment time horizon of at least five years

KEY RISKS AND RISK MANAGEMENT

You should not invest in this Fund if you do not understand or are not comfortable with the accompanying risks.

- Investors may not get back the value of their original investment upon redemption.
- The value of the Fund may rise or fall. You may lose some or all your investment depending on the performance of the underlying securities. Factors that may affect the performance of these securities include, without limitation, market risks, fluctuations in interest rates, political instability, exchange controls, changes in taxation and foreign investment policies. Some of the key risks associated with the Fund are described below:
 - Market risk Potential or actual losses arising from adverse changes in market prices of securities.
 - Liquidity risk Potential or actual losses arising from the Fund's inability to convert its assets into cash immediately at minimal cost.
 - Credit risk Potential or actual losses arising from inability of borrower to pay principal and/or interest in a timely manner on loans, bonds and other debt securities.
- ❖ THE UIT FUND IS NOT A DEPOSIT AND IS NOT INSURED BY THE PHILIPPINE DEPOSIT INSURANCE CORPORATION (PDIC)
- ❖ THE RETURNS CANNOT BE GUARANTEED AND HISTORICAL NAVPU IS FOR ILLUSTRATION OF NAVPU MOVEMENTS / FLUCTUATIONS ONLY
- ❖ WHEN REDEEMING, THE PROCEEDS MAY BE WORTH LESS THAN THE ORIGINAL INVESTMENT AND ANY LOSSES WILL BE SOLELY FOR THE ACCOUNT OF THE CLIENT
- ❖ THE TRUSTEE IS NOT LIABLE FOR ANY LOSS UNLESS UPON WILLFUL DEFAULT, BAD FAITH OR GROSS NEGLIGENCE

These are the principal risk factors which may affect the performance of the Fund. If you would like more information before you invest, please consult the most recent Declaration of Trust (DOT). The rights and duties of the investor are in the DOT.

The Fund employs a risk management policy based on duration. Duration measures the sensitivity of NAVPU to
interest rate movements. As interest rates rise, bond prices fall. The higher the duration, the more the NAVPU will
fluctuate in relation to changes in interest rates.

FUND PERFORMANCE AND STATISTICS AS OF 30 November 2022 (Purely for reference purposes and is not a guarantee of future results)



NAVPU over the past 12 months	
Highest	1,675.7737
Lowest	1,557.2944

Key Statistics	
Weighted Ave. Duration	0.25
Volatility, Past 1 Year*	0.001804
Sharpe Ratio**	-2.68
Information Ratio***	0.22

	Cun	nulative Re	eturn	Annualize	ed Return
	1Mo	YTD	1Yr	3Yrs	5Yrs
Fund	0.21%	-6.23%	-5.69%	-0.64%	2.00%
Benchmark****	1.04%	-6.33%	-5.76%	NA	NA

Top Five Holdings (%)	
RTB 5-11	74.90%
TD - Other Bank	6.56%
TD - Own Bank	5.71%
RCBC 24	3.73%
SMPH 24	3.70%

^{*}Volatility measures the degree to which the Fund fluctuates on a daily basis vis-à-vis its average return over a period of time.

OTHER DISCLOSURES

RELATED PARTY TRANSACTIONS. The Fund has deposits with EastWest Bank amounting to P7.62 million, and bond investments in Filinvest Development Corp and Filinvest Land amounting to P3.00 million and P1.10 Million, respectively. The investment outlets were approved by the Board of Directors. All related party transactions are conducted on a best execution and arm's length basis.

^{**}Sharpe Ratio is used to characterize how well the return of a Fund compensates the investor for the level of risk taken. The higher the number, the better.

^{***}Information Ratio measures reward-to-risk efficiency of the portfolio relative to the benchmark. The higher the number, the higher the reward per unit of risk.

^{****}New benchmark approved October 31, 2019

OUTLOOK AND STRATEGY. Philippine inflation rose 7.7% for the month of October its fastest pace since the 7.8% inflation print in December 2008, the inflationary spike was due to global supply shocks and the impact of the typhoon on food prices. The BSP expects inflation for the month of November to fall within 7.4% - 8.2% on higher electricity prices and agricultural items before beginning a descent in December 2022 or January 2023 on dissipating cost-push inflation shocks. The Monetary board raised rates by 75 basis points mirroring the Fed's rate hike as expected by market participants, the central bank continues to be one of the most hawkish central banks in the region in a bid to prevent a resurgence of the sharp decline in the peso. We expect yields to move upwards in the short term as the Bangko Sentral ng Pilipinas moves to anchor inflation expectations while curbing further Peso depreciation. We expect yields to move upwards in the short term as the BSP moves to anchor inflation expectations while curbing further depreciation of the peso.

PROSPECTIVE INVESTMENTS. The Fund's prospective investments include securities issued by or guaranteed by the Philippine government, marketable fixed income securities issued or guaranteed by corporations and traded in an organized exchange, securities issued or guaranteed by any government of a foreign country or any political subdivision of a foreign country, securities issued or guaranteed by any supranational entity, loans traded in an organized exchanged, savings and time deposits in any bank or financial institution, and other tradable investment outlets categories as the BSP may allow.



EASTWEST PSEI TRACKER FUND KEY INFORMATION AND INVESTMENT DISCLOSURE STATEMENT

For the Month 30 November 2022

FUND FACTS

Classification:	PSEi Tracker Fund	Net Asset Value per Unit (NAVpU):	Php 98.6270
Launch Date:	December 1, 2015	Total Fund NAV:	Php 7.033 Billion
Min. Initial Investment:	Php10,000.00	Dealing Day:	Daily, up to 12 noon
Min. Additional Investment:	Php1,000.00	Redemption Settlement:	4 banking days from date of redemption
Min. Holding Period:	30 calendar days	Early Redemption Charge:	Php500 or 0.25% of the redemption amount, whichever is higher
Applicable Tax:	20% final tax on interest income from fixed income, money market investments	Valuation:	Marked-to-Market

FEES*

Trustee Fee:	Custodianship Fee:	External Audit Fee:	Other Fees:
0.062471%	0.037593%	0.000692%	0.000285%
EastWest Bank - Trust & Asset	HSBC	SGV	
Management Group			

^{*}Ratio of expense to the quarter's average daily net asset value.

INVESTMENT OBJECTIVE AND STRATEGY

The Fund seeks to achieve investment returns that track the performance of the Philippine Stock Exchange Index (PSEi) by investing in a diversified portfolio of stocks comprising the PSEi in the same weights as the index. The Fund will be passively managed by EW Trust & Asset Management Group.

CLIENT SUITABILITY

Client profiling process should be performed prior to participating in the Fund to guide the prospective investor if the Fund is suited to his/her investment objectives and risk tolerance. Clients are advised to read the Declaration of Trust/Plan Rules of the Fund, which may be obtained from the Trustee, before deciding to invest.

• The Fund is ideal for investors who: (a) have high risk appetite; and (b) are looking for capital growth with a long-term investment horizon of at least ten (10) years.

KEY RISKS AND RISK MANAGEMENT

You should not invest in this Fund if you do not understand or are not comfortable with the accompanying risks.

- Investors may not get back the value of their original investment upon redemption.
- The value of the Fund may rise or fall. You may lose some or all of your investment depending on the performance of the underlying securities. Factors that may affect the performance of these securities include, without limitation,
- ❖ THE UIT FUND IS NOT A DEPOSIT AND IS NOT INSURED BY THE PHILIPPINE DEPOSIT INSURANCE CORPORATION (PDIC).
- ❖ THE RETURNS CANNOT BE GUARANTEED AND HISTORICAL NAVPU IS FOR ILLUSTRATION OF NAVPU MOVEMENTS / FLUCTUATIONS ONLY.
- ❖ WHEN REDEEMING, THE PROCEEDS MAY BE WORTH LESS THAN THE ORIGINAL INVESTMENT AND ANY LOSSES WILL BE SOLELY FOR THE ACCOUNT OF THE CLIENT.
- **❖** THE TRUSTEE IS NOT LIABLE FOR ANY LOSS UNLESS UPON WILLFUL DEFAULT, BAD FAITH OR GROSS NEGLIGENCE.

EastWest Bank – Trust & Asset Management Group, 3F EastWest Corporate Center, 5th Ave. cor. 23rd St., Bonifacio Global City Taguig. Telephone Numbers: (02) 8575-3888 local 3020/3037 Website: www.eastwestbanker.com. For inquiries or complaints, you may contact EastWest Bank through our 24/7 Customer Service Hotline 8888-1700.

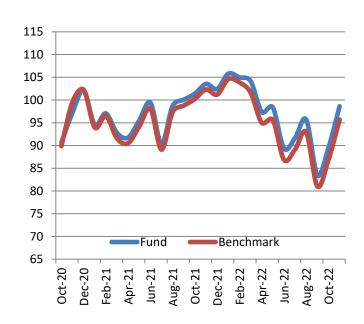
market risks, fluctuations in interest rates, political instability, exchange controls, changes in taxation and foreign investment policies. Some of the key risks associated with the Fund are described below:

- Market risk Potential or actual losses arising from adverse changes in market prices of securities.
- Liquidity risk Potential or actual losses arising from the Fund's inability to convert its assets into cash immediately at minimal cost.
- Index Tracking risk Potential or actual losses arising from not being able to achieve a level of return that matches the index being tracked by the fund.
- These are the principal risk factors which may affect the performance of the Fund. If you would like more information before you invest, please consult the most recent Declaration of Trust (DOT). The rights and duties of the investor are in the DOT.

FUND PERFORMANCE AND STATISTICS AS OF 30 November 2022

(Purely for reference purposes and is not a quarantee of future results)

NAVPU Graph



Cumulative Return

	1Mo	YTD	1Yr	3Yr
Fund	10.22%	-3.71%	-4.74%	-10.39%
Benchmark	10.20%	-4.80%	-5.83%	-12.38%

NAVPU over the past 12 month

JG Summit Holdings Inc

PLDT Inc

Highest	107.7869
Lowest	83.4781
Key Statistics	
Volatility, Past 1 Year*	0.013250
Sharpe Ratio**	-0.71
Tracking Error***	0.0005
Top Ten Holdings (%)	
SM Investments Corp	14.92
SM Prime Holdings Inc	10.53
BDO Unibank Inc	6.80
Ayala Land Inc	6.67
Bank of the Philippine Islands	6.34
Ayala Corp	5.95
International Container	
Terminal Services Inc	5.75
Aboitiz Equity Ventures Inc.	4.30

4.00

3.90

^{*}Volatility measures the degree to which the Fund fluctuates on a daily basis vis-à-vis its average return over a period of time.

^{**}Sharpe Ratio is used to characterize how well the return of a Fund compensates the investor for the level of risk taken. The higher the number, the better.

^{***}Tracking error is a measure of the deviation of the Fund's returns from the benchmark. The lower the number, the better.

OTHER DISCLOSURES

RELATED PARTY TRANSACTIONS. The Fund has deposits with EastWest Bank amounting to P18.09 million. These investment outlets were approved by the Board of Directors. Likewise, all related party transactions are conducted on best execution and arm's length basis.

OUTLOOK AND STRATEGY. The Philippine Stock Exchange Index closed the month of November at 6,780.78 logging a month on month gain of 10.20% which can be attributed to the improving USDPHP exchange rate, and the better than expected third quarter GDP growth making the Philippines one of the fastest growing nations despite the gloomier global economic outlook. Third quarter Philippine GDP expanded by 7.6% beating economist survey of 6.2% with a resilient household consumption being the driving force behind the growth. The Philippine Government expects GDP growth to clock in at 6.5% in 2023 and 8% in 2024. The BSP Governor also stated that he doesn't expect a recession in the Philippine economy but rather a period of slower growth. We expect the PSEi to move sideways with a downward bias amid inflationary cost pressures, and an aggressive monetary policy tightening by the BSP. We expect the PSEi to move with sideways with a downward bias amid inflationary cost pressures, and an aggressive monetary policy tightening by the BSP.

PROSPECTIVE INVESTMENT. The Fund's prospective investments, depending on availability and market development, may include but are not limited to, stocks in the Philippine Stock Exchange Index, Time Deposits, Government Securities and tradable fixed income securities issued by local financial institutions or private corporations.



EASTWEST PHILEQUITY FEEDER FUND KEY INFORMATION AND INVESTMENT DISCLOSURE STATEMENT

For the Month 30 November 2022

FUND FACTS

Classification:	Equity Feeder Fund	Net Asset Value per Unit (NAVpU):	Php 921.0898
Launch Date:	October 29, 2014	Total Fund NAV:	Php 261.694 million
Min. Initial Investment:	Php10,000.00	Dealing Day:	Daily, up to 12 noon
Min. Additional Investment:	Php1,000.00	Redemption Settlement:	4 banking days from date of redemption
Min. Holding Period:	30 calendar days	Early Redemption Charge:	Php500 or 0.25% of the redemption amount, whichever is higher
Applicable Tax:	20% final tax on interest income from fixed income, money market investments	Valuation:	Marked-to-Market

FEES*

Trustee Fee:	Custodianship Fee:	External Audit Fee:	Other Fees:
0.083381%	0.00000%	0.018246%	0.00000%
EastWest Bank - Trust & Asset		SGV	
Management Group			

^{*}Ratio of expense to the quarter's average daily net asset value.

INVESTMENT OBJECTIVE AND STRATEGY

The Fund, operating as a feeder fund, intends to achieve for its participants long-term capital appreciation through investing primarily in a portfolio of listed Philippine equities. The Fund aims to match or exceed the return of the Philippine Stock Exchange Index (PSEi). Toward this end, the Fund shall invest all or substantially its assets in the Philequity Fund, Inc.

CLIENT SUITABILITY

Client profiling process should be performed prior to participating in the Fund to guide the prospective investor if the Fund is suited to his/her investment objectives and risk tolerance. Clients are advised to read the Declaration of Trust/Plan Rules of the Fund, which may be obtained from the Trustee, before deciding to invest.

• The Fund is suitable for investors who: (a) have high risk appetite; and (b) are looking for capital growth over an investment time horizon of at least 5 years through a managed portfolio of equity securities.

KEY RISKS AND RISK MANAGEMENT

You should not invest in this Fund if you do not understand or are not comfortable with the accompanying risks.

- The target fund, Philequity Fund, employs a risk management policy based on appropriate diversification of investments intended to generate long term appreciation of the Fund.
- Investors may not get back the value of their original investment upon redemption.
- The value of the Fund may rise or fall. You may lose some or all of your investment depending on the performance of the underlying securities. Factors that may affect the performance of these securities include, without limitation, market risks, fluctuations in interest rates, political instability, exchange controls, changes in taxation and foreign investment policies. Some of the key risks associated with the Fund are described below:
- ❖ THE UIT FUND IS NOT A DEPOSIT AND IS NOT INSURED BY THE PHILIPPINE DEPOSIT INSURANCE CORPORATION (PDIC).
- THE RETURNS CANNOT BE GUARANTEED AND HISTORICAL NAVPU IS FOR ILLUSTRATION OF NAVPU MOVEMENTS / FLUCTUATIONS ONLY.
- ❖ WHEN REDEEMING, THE PROCEEDS MAY BE WORTH LESS THAN THE ORIGINAL INVESTMENT AND ANY LOSSES WILL BE SOLELY FOR THE ACCOUNT OF THE CLIENT.
- **❖** THE TRUSTEE IS NOT LIABLE FOR ANY LOSS UNLESS UPON WILLFUL DEFAULT, BAD FAITH OR GROSS NEGLIGENCE.

EastWest Bank – Trust & Asset Management Group, 3F EastWest Corporate Center, 5th Ave. cor. 23rd St., Bonifacio Global City Taguig. Telephone Numbers: (02) 8575-3888 local 3020/3037 Website: www.eastwestbanker.com. For inquiries or complaints, you may contact EastWest Bank through our 24/7 Customer Service Hotline 8888-1700.

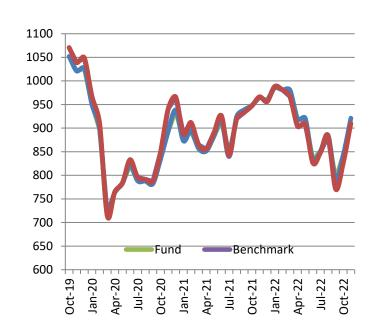
- Counterparty risk Potential or actual losses arising from risks particular to a feeder fund arrangement, as the fund is significantly dependent upon the target fund's communicated investment strategy including excessive concentration as well as timing of data transmittal.
- Market risk Potential or actual losses arising from adverse changes in market prices of securities.
- Liquidity Risk Potential or actual losses arising from the Fund's inability to convert its assets into cash immediately at minimal cost.
- These are the principal risk factors which may affect the performance of the Fund. If you would like more
 information before you invest, please consult the most recent Declaration of Trust (DOT). The rights and duties of
 the investor are in the DOT.

FUND PERFORMANCE AND STATISTICS AS OF 30 November 2022

(Purely for reference purposes and is not a guarantee of future results)

NAVPU Graph

NAVPU over the past 12 months



Cumu	lative	Re	turn
------	--------	----	------

	1Mo	YTD	1Yr	3Yr
Fund	9.22%	-3.89%	-4.62%	-9.77%
Benchmark	10.20%	-4.80%	-5.83%	-12.38%

Highest	1005.9904
Lowest	791.6656
Key Statistics	
Volatility, Past 1 Year*	0.012161
Sharpe Ratio**	-0.73
Information Ratio***	0.20
Portfolio Composition (%)	
PhilEquity Fund	98.20
PhilEquity Fund Top Ten Holdings (%)	
SM Investments Corporation	14.68%
SM Prime Holdings	7.44%
Ayala Land, Inc.	6.67%
BDO Unibank, Inc.	6.56%
Bank of the Philippine Islands	5.64%
PLDT Inc.	5.31%
Int'l. Container Terminal Services Inc.	5.23%
Aboitiz Equity Ventures	4.50%
Universal Robina Corporation	4.19%
Ayala Corporation	3.87%

^{*}Volatility measures the degree to which the Fund fluctuates on a daily basis vis-à-vis its average return over a period of time.

OTHER DISCLOSURES

RELATED PARTY TRANSACTIONS. The Fund's target fund (PhilEquity Fund, Inc.) has holdings of East West Banking Corporation common shares.

OUTLOOK AND STRATEGY. The Philippine Stock Exchange Index closed the month of November at 6,780.78 logging a month on month gain of 10.20% which can be attributed to the improving USDPHP exchange rate, and the better than

EastWest Bank – Trust Asset Management & Trust Group, 3F EastWest Corporate Center, 5th Ave. cor. 23rd St., Bonifacio Global City Taguig. Telephone Numbers: (02) 8575-3888 local 3020/3037 Website: www.eastwestbanker.com. For inquiries or complaints, you may contact EastWest Bank through our 24/7 Customer Service Hotline 8888-1700.

^{**}Sharpe Ratio is used to characterize how well the return of a Fund compensates the investor for the level of risk taken. The higher the number, the better.

^{***}Information Ratio measures reward-to-risk efficiency of the portfolio relative to the benchmark. The higher the number, the higher the reward per unit of risk.

expected third quarter GDP growth making the Philippines one of the fastest growing nations despite the gloomier global economic outlook. Third quarter Philippine GDP expanded by 7.6% beating economist survey of 6.2% with a resilient household consumption being the driving force behind the growth. The Philippine Government expects GDP growth to clock in at 6.5% in 2023 and 8% in 2024. The BSP Governor also stated that he doesn't expect a recession in the Philippine economy but rather a period of slower growth. We expect the PSEi to move sideways with a downward bias amid inflationary cost pressures, and an aggressive monetary policy tightening by the BSP. We expect the PSEi to move sideways with a downward bias amid inflationary cost pressures, and an aggressive monetary policy tightening by the BSP.

PROSPECTIVE INVESTMENT. The Fund's prospective investments, depending on availability and market development, may include but are not limited to, PhilEquity Fund, Time Deposits, Government Securities and tradable fixed income securities issued by local financial institutions or private corporations. Investment in the PhilEquity Fund may amount up to 100% of total assets but shall not fall below 90% of total assets of the Fund.



EASTWEST DOLLAR INTERMEDIATE TERM BOND FUND KEY INFORMATION AND INVESTMENT DISCLOSURE STATEMENT

For the Month 30 November 2022

FUND FACTS

Classification:	US Dollar Bond Fund	Net Asset Value per Unit	USD 140.1622
		(NAVPU):	
Launch Date:	18 March 2005	Total Fund NAV:	USD 2.044 million
Minimum Initial	USD 2,000	Dealing Day:	Daily, up to 12 noon
Investment:			
Minimum Additional	USD 200	Redemption Settlement:	3 banking days from date of redemption
investment:			
Minimum Holding	30 calendar days	Early Redemption	USD 10.00 or 0.25% of the amount
Period:		Charge:	withdrawn, whichever is higher
Applicable Tax:	15% Final Tax	Valuation:	Marked-to-Market

FEES*

Trustee Fee:	Custodianship Fee:	External Audit Fee:	Other Fees:
0.041667%	0.009330%	0.088838%	0.0000%
EastWest Bank - TAMG	LAND BANK	SGV	

^{*}Ratio of expense to the quarter's average daily net asset value.

INVESTMENT OBJECTIVE AND STRATEGY

The Fund aims to achieve for its participants the potential to earn enhanced intermediate-term returns by investing in sovereign bonds issued by the Republic of the Philippines and other countries, corporate notes and bonds, term deposits and other tradable instruments. The Fund maintains a total portfolio duration of up to three years. The Fund's benchmark is the 25% Bloomberg EM USD Sovereign: Philippines Total Return Index + 75% Average Philippine US Dollar Savings Deposit Rate.

CLIENT SUITABILITY

A client profiling process should be performed prior to participating in the Fund to guide the prospective investor if the Fund is suited to his/her investment objectives and risk tolerance. Clients are advised to read the Declaration of Trust/Plan Rules of the Fund, which may be obtained from the Trustee, before deciding to invest.

The Fund is suitable for investors who:

- Have a moderate risk appetite
- Are looking for capital growth over an investment time horizon of at least three years

KEY RISKS AND RISK MANAGEMENT

You should not invest in this Fund if you do not understand or are not comfortable with the accompanying risks.

- Investors may not get back the value of their original investment.
- The value of the Fund may rise or fall. You may lose some or all of your investment depending on the performance of the underlying securities. Factors that may affect the performance of these securities include, without limitation, market risks, fluctuations in interest rates, political instability, exchange controls, changes in taxation and foreign investment policies. Some of the key risks associated with the Fund are described below:
 - Market risk Potential or actual losses arising from adverse changes in market prices of securities.
 - Liquidity risk Potential or actual losses arising from the Fund's inability to convert its assets into cash immediately at minimal cost.
 - Credit risk Potential or actual losses arising from inability of borrower to pay principal and/or interest in a timely manner on loans, bonds and other debt securities.
- ❖ THE UIT FUND IS NOT A DEPOSIT AND IS NOT INSURED BY THE PHILIPPINE DEPOSIT INSURANCE CORPORATION (PDIC)
- ❖ THE RETURNS CANNOT BE GUARANTEED AND HISTORICAL NAVPU IS FOR ILLUSTRATION OF NAVPU MOVEMENTS / FLUCTUATIONS ONLY
- ❖ WHEN REDEEMING, THE PROCEEDS MAY BE WORTH LESS THAN THE ORIGINAL INVESTMENT AND ANY LOSSES WILL BE SOLELY FOR THE ACCOUNT OF THE CLIENT
- ❖ THE TRUSTEE IS NOT LIABLE FOR ANY LOSS UNLESS UPON WILLFUL DEFAULT, BAD FAITH OR GROSS NEGLIGENCE

These are the principal risk factors which may affect the performance of the Fund. If you would like more information before you invest, please consult the most recent Declaration of Trust (DOT). The rights and duties of the investor are in the DOT.

 The Fund employs a risk management policy based on duration. Duration measures the sensitivity of NAVPU to interest rate movements. As interest rates rise, bond prices fall. The higher the duration, the more the NAVPU will fluctuate in relation to changes in interest rates.

FUND PERFORMANCE AND STATISTICS AS OF 28 October 2022

(Purely for reference purposes and is not a guarantee of future results)

NAVPU Graph



Lowest	138.8715
Kev Statistics	

144.1607

NAVPU over the past 12 months

Highest

Weighted Ave. Duration	0.08
Volatility, Past 1 Year*	0.00089
Sharpe Ratio**	-0.13
Information Ratio***	0.04

	Cumulative Return		Annualiz	zed Return	
	1Mo	YTD	1Yr	3Yrs	5Yrs
Fund	0.07%	-2.77%	-2.49%	0.13%	1.12%
Benchmark****	-0.35%	-5.28%	-4.92%	NA	NA

Top Five Holdings (%)	
TD - Other Bank	13.88%
TD - Other Bank	13.84%
TD - Other Bank	12.85%
TD - Other Bank	12.38%
UBP 22	12.18%

^{*}Volatility measures the degree to which the Fund fluctuates on a daily basis vis-à-vis its average return over a period of time.

OTHER DISCLOSURES

RELATED PARTY TRANSACTIONS. The Fund has deposits with EastWest Bank amounting to \$213,189. The investment outlets were approved by the Board of Directors. Moreover, all related party transactions are conducted on a best execution and arm's length basis.

OUTLOOK AND STRATEGY. US CPI print decelerated to 7.7% from the previous print of 8.2% while above the Fed's 2 % was cheered by the market as a positive development in the right direction. Market participant took the lower inflation print as a sign that the Fed might pivot as early as 3Q in 2023. The Fed hiked rates by 75 basis points as expected by the markets while telegraphing smaller rate hikes moving forward. Third quarter GDP rose to 4.3% outpacing market

EastWest Bank – Trust and Asset Management Group, 3F EastWest Corporate Center, 5th Avenue corner 23rd St., Bonifacio Global City, Taguig City | Telephone Numbers: (02) 85753888 local 3020/3037 | Website: www.eastwestbanker.com. For inquiries or complaints, you may contact EastWest Bank through our 24/7 Customer Service Hotline 8888-1700.

^{**}Sharpe Ratio is used to characterize how well the return of a Fund compensates the investor for the level of risk taken. The higher the number, the better.

^{***}Information Ratio measures reward-to-risk efficiency of the portfolio relative to the benchmark. The higher the number, the higher the reward per unit of risk.

^{****}Benchmark under review

consensus of 4.1% on buoyant personal consumption which constitute the largest part of the economy. We expect fixed income and equities to trade sideways with a downward bias given the Fed's continued hawkishness, and elevated inflation. We expect fixed income and equities to trade sideways with a downward bias given the Fed's continued hawkishness and elevated inflation.

PROSPECTIVE INVESTMENTS. The Fund's prospective investments include securities issued by or guaranteed by the Philippine government, marketable fixed income securities issued or guaranteed by corporations and traded in an organized exchange, securities issued or guaranteed by any government of foreign country or any political subdivision of foreign country, securities issued or guaranteed by any supranational entity, loans traded in an organized exchange, savings and time deposits in any bank of financial institution, and other tradable investment outlets categories as the BSP may allow.



EASTWEST S&P 500 INDEX EQUITY FEEDER FUND KEY INFORMATION AND INVESTMENT DISCLOSURE STATEMENT

For the Month 30 November 2022

FUND FACTS

Classification:	Equity Feeder Fund	Net Asset Value per Unit (NAVpU):	USD 138.5655
Launch Date:	April 23, 2020	Total Fund NAV:	USD 2.077 million
Min. Initial Investment:	USD 500.00	Dealing Day:	Daily, up to 12 noon
Min. Additional Investment:	USD 200.00	Redemption Settlement:	5 banking days from date of redemption
Min. Holding Period:	30 calendar days	Early Redemption Charge:	USD 10 or 0.25% of the redemption amount, whichever is higher
Applicable Tax:	15% final tax on interest income from fixed income, money market investments, 30% withholding tax on target fund's dividends	Valuation:	Marked-to-Market

FEES

Trustee Fee:	Custodianship Fee:	External Audit Fee:	Other Fees:
0.041687%	0.000000%	0.057086%	0.002642%
EastWest Bank - Trust & Asset		SGV	
Management Group			

^{*}Ratio of expense to the quarter's average daily net asset value.

INVESTMENT OBJECTIVE AND STRATEGY

The Fund, operating as a feeder fund, intends to achieve for its investors long-term capital appreciation through investing primarily in a portfolio of listed United States of America equities. The Fund aims to match or exceed the return of the S&P 500 Index (SPX). Toward this end, the Fund shall invest all or substantially its assets in the iShares Core S&P 500 Exchange Traded Fund (ETF).

CLIENT SUITABILITY

Client profiling process should be performed prior to participating in the Fund to guide the prospective investor if the Fund is suited to his/her investment objectives and risk tolerance. Clients are advised to read the Declaration of Trust/Plan Rules of the Fund, which may be obtained from the Trustee, before deciding to invest.

The Fund is suitable for investors who: (a) have high risk appetite; and (b) are looking for capital growth over an investment time horizon of at least 5 years through a managed portfolio of equity securities.

KEY RISKS AND RISK MANAGEMENT

You should not invest in this Fund if you do not understand or are not comfortable with the accompanying risks.

- The target fund, iShares Core S&P 500 Exchange Traded Fund, employs a risk management policy based on appropriate diversification of investments intended to generate long term appreciation of the Fund.
- Investors may not get back the value of their original investment upon redemption.
- The value of the Fund may rise or fall. You may lose some or all of your investment depending on the performance of the underlying securities. Factors that may affect the performance of these securities include, without limitation,
- THE UIT FUND IS NOT A DEPOSIT AND IS NOT INSURED BY THE PHILIPPINE DEPOSIT INSURANCE **CORPORATION (PDIC).**
- THE RETURNS CANNOT BE GUARANTEED AND HISTORICAL NAVPU IS FOR ILLUSTRATION OF NAVPU **MOVEMENTS / FLUCTUATIONS ONLY.**
- WHEN REDEEMING, THE PROCEEDS MAY BE WORTH LESS THAN THE ORIGINAL INVESTMENT AND ANY LOSSES WILL BE SOLELY FOR THE ACCOUNT OF THE CLIENT.
- THE TRUSTEE IS NOT LIABLE FOR ANY LOSS UNLESS UPON WILLFUL DEFAULT, BAD FAITH OR GROSS **NEGLIGENCE.**

EastWest Bank – Trust & Asset Management Group, 3F EastWest Corporate Center, 5th Ave. cor. 23rd St., Bonifacio Global City Taguig. Telephone Numbers: (02) 8575-3888 local 3020/3037 Website: www.eastwestbanker.com. For inquiries or complaints, you may contact EastWest Bank through our 24/7 Customer Service Hotline 8888-1700.

market risks, fluctuations in interest rates, political instability, exchange controls, changes in taxation and foreign investment policies. Some of the key risks associated with the Fund are described below:

- Counterparty risk Potential or actual losses arising from risks particular to a feeder fund arrangement, as the fund is significantly dependent upon the target fund's communicated investment strategy including excessive concentration as well as timing of data transmittal.
- Market risk Potential or actual losses arising from adverse changes in market prices of securities.
- Liquidity Risk Potential or actual losses arising from the Fund's inability to convert its assets into cash immediately at minimal cost.
- These are the principal risk factors which may affect the performance of the Fund. If you would like more information before you invest, please consult the most recent Declaration of Trust (DOT). The rights and duties of the investor are in the DOT.

FUND PERFORMANCE AND STATISTICS AS OF 30 November 2022 (Purely for reference purposes and is not a quarantee of future results)

NAVPU Graph NAVPU over the past 12 months Highest 170 Lowest 160 150 140 130 120 110 Fund 100 Aug-21 Jun-21 Oct-21 Dec-21 Feb-22 Cumulative Return 1Mo YTD 1Yr 3Yr Fund -16.26% -13.44% 1.43% n.a. Benchmark 1.45% -16.96% -14.99% n.a.

LOWOOL	120.0027
Key Statistics	
Volatility, Past 1 Year*	0.015348
Sharpe Ratio**	-0.68
Information Ratio***	0.00
Top Ten Holdings (%)	
Apple Inc	6.50%
Microsoft Corp	5.53%
Amazon.com, Inc.	2.49%
Alphabet Inc Class A	1.76%
Berkshire Hathaway Inc	1.67%
Alphabet Inc Class C	1.58%
Tesla Inc	1.51%
UnitedHealth Group Inc	1.49%
Johnson & Johnson	1.36%
Exxon Mobil Corp	1.35%

166.7000

125.9627

^{*}Volatility measures the degree to which the Fund fluctuates on a daily basis vis-à-vis its average return over a period of

^{**}Sharpe Ratio is used to characterize how well the return of a Fund compensates the investor for the level of risk taken. The higher the number, the better.

^{***}Tracking error is a measure of the deviation of the Fund's returns from the benchmark. The lower the number, the better.

OTHER DISCLOSURES

RELATED PARTY TRANSACTIONS. The Fund has deposits with EastWest Bank amounting to USD105,074. These investment outlets were approved by the Board of Directors. Likewise, all related party transactions are conducted on best execution and arm's length basis.

OUTLOOK AND STRATEGY. US CPI print decelerated to 7.7% from the previous print of 8.2% while above the Fed's 2 % was cheered by the market as a positive development in the right direction. Market participant took the lower inflation print as a sign that the Fed might pivot as early as 3Q in 2023. The Fed hiked rates by 75 basis points as expected by the markets while telegraphing smaller rate hikes moving forward. Third quarter GDP rose to 4.3% outpacing market consensus of 4.1% on buoyant personal consumption which constitute the largest part of the economy. We expect fixed income and equities to trade sideways with a downward bias given the Fed's continued hawkishness, and elevated inflation. We expect equities to trade sideways with a downward bias given the Fed's continued hawkishness and elevated inflation.

PROSPECTIVE INVESTMENT. The Fund's prospective investments, depending on availability and market development, may include but are not limited to, iShares Core S&P 500 ETF, Time Deposits, Government Securities and tradable fixed income securities issued by local financial institutions or private corporations. Investment in the iShares Core S&P 500 ETF may amount up to 100% of total assets but shall not fall below 90% of total assets of the Fund.