

#### EASTWEST PESO MONEY MARKET FUND KEY INFORMATION AND INVESTMENT DISCLOSURE STATEMENT

#### For the Month 29 July 2022

### **FUND FACTS**

Classification:	Peso Money Market	Net Asset Value per Unit (NAVPU):	P114.1281
Launch Date:	1 June 2016	Total Fund NAV:	P1,020.033 million
Min. Initial Investment:	P10,000	Dealing Day:	Daily, up to 12 noon
Min. Additional	P1,000	Redemption Settlement:	Next banking day from date of
Investment:			redemption
Min. Holding Period:	None	Early Redemption Charge:	Not Applicable
Applicable Tax:	20% Final Tax	Valuation:	Marked-to-Market

#### FEES\*

Trustee Fee: 0.021539% EastWest Bank – TAMG	Custodianship Fee: 0.014027% LAND BANK	External Audit Fee: 0.002705% <b>SGV</b>	Other Fees: 0.000051%
Eastwest Dalik - TANG		307	

\*Ratio of expense to the quarter's average daily net asset value.

#### INVESTMENT OBJECTIVE AND STRATEGY

The Fund aims to provide its participants liquidity and stable income derived from diversified portfolio of fixed income instruments. The Fund's benchmark is the Bloomberg Philippine Sovereign Bond Index Money Market.

#### CLIENT SUITABILITY

A client profiling process should be performed prior to participating in the Fund to guide the prospective investor if the Fund is suited to his/her investment objectives and risk tolerance. Clients are advised to read the Declaration of Trust/Plan Rules of the Fund, which may be obtained from the Trustee, before deciding to invest.

The Fund is suitable for investors who:

Have a moderate risk appetite

• Are looking for stable income over an investment time horizon of at least thirty days

## KEY RISKS AND RISK MANAGEMENT

#### You should not invest in this Fund if you do not understand or are not comfortable with the accompanying risks.

- Investors may not get back the value of their original investment upon redemption.
- The value of the Fund may rise or fall. You may lose some or all your investment depending on the performance of the underlying securities. Factors that may affect the performance of these securities include, without limitation, market risks, fluctuations in interest rates, political instability, exchange controls, changes in taxation and foreign investment policies. Some of the key risks associated with the Fund are described below:
  - Market risk Potential or actual losses arising from adverse changes in market prices of securities.
  - Inflation risk Potential or actual loss of purchasing power arising from the inability of the Fund's return to keep in pace with the rate of increase of the prices of goods and services.
  - Credit risk Potential or actual losses arising from inability of borrower to pay principal and/or interest on deposits in a timely manner.
  - Reinvestment risk Potential or actual losses from reinvesting interest earnings at a rate lower than the original investment.

These are the principal risk factors which may affect the performance of the Fund. If you would like more information before you invest, please consult the most recent Declaration of Trust (DOT). The rights and duties of the investor are in the DOT.

The Fund employs a risk management policy based on duration. Duration measures the sensitivity of NAVpU to
interest rate movements. As interest rates rise, bond prices fall. The higher the duration, the more the NAVpU will
fluctuate in relation to changes in interest rates.

#### FUND PERFORMANCE AND STATISTICS AS OF 29 July 2022

## (Purely for reference purposes and is not a guarantee of future results)

116.00						Highest	114.2003
114.00	.00				Lowest	113.4180	
112.00							
110.00 108.00						Weighted Ave. Duration	0.62
106.00							0.0001938
104.00						Sharpe Ratio**	-0.34
100.00							-0.40
Mar-18 Jun-18 Sep-18 Anr-19	Jul-19 Oct-19	Jan-20 Apr-20 Jul-20	Oct-20 Jan-21	Apr-21 Jul-21 Oct-21	Jan-22 Apr-22 Jul-22	Top Five Holdings (%)	
	. 0	-, <b>-</b> ,	0 7	4 0	- <b>-</b>	RTB 5-11	33.74%
	Annualized Cumulative Return Return				RTB 3-10	10.42%	
	1Mo	YTD	1Yr	3Yrs	5Yrs	FXTN 7-58	6.14%
Fund	-0.03%	0.26%	0.60%	1.99%	NA	T-Bill	4.87%
Benchmark****	-0.06%	0.42%	1.12%	NA	NA	TD - Other Bank	4.72%

\*Volatility measures the degree to which the Fund fluctuates on a daily basis vis-à-vis its average return over a period of time.

\*\*Sharpe Ratio is used to characterize how well the return of a Fund compensates the investor for the level of risk taken. The higher the number, the better.

\*\*\*Information Ratio measures reward-to-risk efficiency of the portfolio relative to the benchmark. The higher the number, the higher the reward per unit of risk.

\*\*\*\*New benchmark approved in October 31, 2019

#### **OTHER DISCLOSURES**

RELATED PARTY TRANSACTIONS. The Fund has deposit placements with EastWest bank amounting to P43.9 million and a bond investment in Filinvest Land Corp amounting to P13.78 million. The investment outlets were approved by the Board of Directors. All related party transactions are conducted on a best execution and arm's length basis.

OUTLOOK AND STRATEGY. Local yields closed lower as demand surged in the long-end part of the curve as market players repositioned amid global growth fears. US GDP clocked in at -0.9%, contracting for the second straight quarter, pushing fears for recession. Local GDP clocked in at 7.4%, slightly lower than 7.5% market forecast. Meanwhile, local July inflation printed at 6.4%, higher than the 6.1% June inflation. As inflation is still elevated globally, central banks are still in a monetary tightening stance. Pressure in shorter dated bonds may still be seen amid central bank rate hikes, but demand in the long-end is supported as investors price in global growth slowdown. The Fund looks to invest in liquid fixed income securities and maintain portfolio duration within acceptable levels.

PROSPECTIVE INVESTMENTS. The Fund's prospective investments may include securities issued or guaranteed by the Philippine government, tradable securities issued by financial institutions or private corporations, marketable instruments and loans that are traded in an organized exchange, bank deposits, similar collective investment vehicles subject to existing BSP regulations, and such other investment outlets/categories the BSP allow.

EastWest Bank – Trust and Asset Management Group, 3F EastWest Corporate Center, 5<sup>th</sup> Avenue corner 23<sup>rd</sup> St., Bonifacio Global City, Taguig City | Telephone Numbers: (02) 85753888 local 3020/3037 | Website: <u>www.eastwestbanker.com</u>. For inquiries or complaints, you may contact EastWest Bank through our 24/7 Customer Service Hotline 8888-1700.

NAVPU Graph

NAVPU over the past 12 months



## EASTWEST PESO LONG TERM BOND FUND KEY INFORMATION AND INVESTMENT DISCLOSURE STATEMENT

#### For the Month 29 July 2022

## **FUND FACTS**

Classification:	Peso Bond Fund	Net Asset Value per Unit (NAVPU):	P1,617.2254
Launch Date:	1 March 2007	Total Fund NAV:	P128.840 million
Min. Initial Investment:	P50,000	Dealing Day:	Daily, up to 12 noon
Min. Additional	P1,000	Redemption Settlement:	Next banking day from date of
Investment:			redemption
Min. Holding Period:	180 calendar days	Early Redemption Charge:	P500 or 0.25% of the amount withdrawn, whichever is higher.
Applicable Tax:	20% Final Tax	Valuation:	Marked-to-Market

#### FEES\*

Trustee Fee:	Custodianship Fee:	External Audit Fee:	Other Fees:
0.086113%	0.021972%	0.022675%	0.000079%
EastWest Bank – TAMG	LAND BANK	SGV	

\*Ratio of expense to the quarter's average daily net asset value.

## INVESTMENT OBJECTIVE AND STRATEGY

The Fund aims to provide for its participants the potential to earn higher long-term returns by investing in a diversified portfolio of deposits and tradable debt securities issued by Philippine corporations, government, and its agencies. The Fund has an average total portfolio duration of more than five years. The Fund's benchmark is the Bloomberg Philippine Sovereign Bond Index AI.

### **CLIENT SUITABILITY**

A client profiling process should be performed prior to participating in the Fund to guide the prospective investor if the Fund is suited to his/her investment objectives and risk tolerance. Clients are advised to read the Declaration of Trust/Plan Rules of the Fund, which may be obtained from the Trustee, before deciding to invest.

The Fund is suitable for investors who:

- Have an aggressive risk appetite
  - Are looking for long-term capital growth over an investment time horizon of at least five years

## KEY RISKS AND RISK MANAGEMENT

## You should not invest in this Fund if you do not understand or are not comfortable with the accompanying risks.

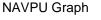
- Investors may not get back the value of their original investment upon redemption.
- The value of the Fund may rise or fall. You may lose some or all your investment depending on the performance of the underlying securities. Factors that may affect the performance of these securities include, without limitation, market risks, fluctuations in interest rates, political instability, exchange controls, changes in taxation and foreign investment policies. Some of the key risks associated with the Fund are described below:
  - Market risk Potential or actual losses arising from adverse changes in market prices of securities.
  - Liquidity risk Potential or actual losses arising from the Fund's inability to convert its assets into cash immediately at minimal cost.
- ✤ THE UIT FUND IS NOT A DEPOSIT AND IS NOT INSURED BY THE PHILIPPINE DEPOSIT INSURANCE CORPORATION (PDIC)
- ✤ THE RETURNS CANNOT BE GUARANTEED AND HISTORICAL NAVPU IS FOR ILLUSTRATION OF NAVPU MOVEMENTS / FLUCTUATIONS ONLY
- ✤ WHEN REDEEMING, THE PROCEEDS MAY BE WORTH LESS THAN THE ORIGINAL INVESTMENT AND ANY LOSSES WILL BE SOLELY FOR THE ACCOUNT OF THE CLIENT
- THE TRUSTEE IS NOT LIABLE FOR ANY LOSS UNLESS UPON WILLFUL DEFAULT, BAD FAITH OR GROSS NEGLIGENCE

 Credit risk – Potential or actual losses arising from inability of borrower to pay principal and/or interest in a timely manner on loans, bonds and other debt securities.

These are the principal risk factors which may affect the performance of the Fund. If you would like more information before you invest, please consult the most recent Declaration of Trust (DOT). The rights and duties of the investor are in the DOT.

The Fund employs a risk management policy based on duration. Duration measures the sensitivity of NAVPU to interest rate movements. As interest rates rise, bond prices fall. The higher the duration, the more the NAVPU will fluctuate in relation to changes in interest rates.

# FUND PERFORMANCE AND STATISTICS AS OF 29 July 2022 (Purely for reference purposes and is not a guarantee of future results)



NAVPU over the past 12 months

1,724.5117

1,579.6465

4.44

-2.72

0.13

14.25%

0.001563



	Cur	nulative R	eturn		ualized eturn	FXTN 7-65	10.19%
	1Mo	YTD	1Yr	3Yrs	5Yrs	RTB 7-67	9.50%
Fund	1.96%	-2.97%	-6.09%	0.30%	2.50%	FXTN 25-8	9.43%
Benchmark****	1.74%	-4.30%	-6.31%	NA	NA	RTB 5-15	8.42%

\*Volatility measures the degree to which the Fund fluctuates on a daily basis vis-à-vis its average return over a period of time. \*\*Sharpe Ratio is used to characterize how well the return of a Fund compensates the investor for the level of risk taken. The higher the number, the better.

\*\*\*Information Ratio measures reward-to-risk efficiency of the portfolio relative to the benchmark. The higher the number, the higher the reward per unit of risk.

\*\*\*\*New benchmark approved October 31, 2019

**OTHER DISCLOSURES** 

RELATED PARTY TRANSACTIONS. The Fund has deposits with EastWest Bank amounting to P7 million, and bond investments in Filinvest Development Corp and Filinvest Land amounting to P3 million and P6.2 Million, respectively. The investment outlets were approved by the Board of Directors. All related party transactions are conducted on a best execution and arm's length basis.

OUTLOOK AND STRATEGY. Local yields closed lower as demand surged in the long-end part of the curve as market players repositioned amid global growth fears. US GDP clocked in at -0.9%, contracting for the second straight quarter, pushing fears for recession. Local GDP clocked in at 7.4%, slightly lower than 7.5% market forecast. Meanwhile, local July inflation printed at 6.4%, higher than the 6.1% June inflation. As inflation is still elevated globally, central banks are still in a monetary tightening stance. Pressure in shorter dated bonds may still be seen amid central bank rate hikes, but demand in the long-end is supported as investors price in global growth slowdown. The Fund looks to invest in liquid fixed income securities and maintain portfolio duration within acceptable levels.

PROSPECTIVE INVESTMENTS. The Fund's prospective investments include securities issued by or guaranteed by the Philippine government, marketable fixed income securities issued or guaranteed by corporations and traded in an organized exchange, securities issued or guaranteed by any government of a foreign country or any political subdivision of a foreign country, securities issued or guaranteed by any supranational entity, loans traded in an organized exchanged, savings and time deposits in any bank or financial institution, and other tradable investment outlets categories as the BSP may allow.



## EASTWEST PESO INTERMEDIATE TERM BOND FUND KEY INFORMATION AND INVESTMENT DISCLOSURE STATEMENT

#### For the Month 29 July 2022

## **FUND FACTS**

Classification:	Peso Bond Fund	Net Asset Value per Unit (NAVPU):	P2,103.1411
Launch Date:	18 February 2005	Total Fund NAV:	P139.832 million
Min. Initial Investment	P10,000	Dealing Day:	Daily, up to 12 noon
Min. Additional Investment:	P1,000	Redemption Settlement:	Next banking day from date of redemption
Min. Holding Period:	30 calendar days	Early Redemption Charge:	P500 or 0.25% of the amount withdrawn, whichever is higher
Applicable Tax:	20% Final Tax	Valuation:	Marked-to-Market

#### FEES\*

Trustee Fee:	Custodianship Fee:	External Audit Fee:	Other Fees:
0.086216%	0.010423%	0.019888%	0.001452%
EastWest Bank – TAMG	LAND BANK	SGV	
	·	•	

\*Ratio of expense to the quarter's average daily net asset value.

## INVESTMENT OBJECTIVE AND STRATEGY

The Fund aims to provide for its participants the potential to earn intermediate term returns higher than traditional bank deposits. The Fund maintains a total portfolio duration of more than one year to less than three years. The Fund's benchmark is the Bloomberg Philippine Sovereign Bond Index 1-3 Year.

## **CLIENT SUITABILITY**

A client profiling process should be performed prior to participating in the Fund to guide the prospective investor if the Fund is suited to his/her investment objectives and risk tolerance. Clients are advised to read the Declaration of Trust/Plan Rules of the Fund, which may be obtained from the Trustee, before deciding to invest.

The Fund is suitable for investors who:

- Have a moderate risk appetite
- Are looking for capital growth over an investment time horizon of at least three years

# **KEY RISKS AND RISK MANAGEMENT**

## You should not invest in this Fund if you do not understand or are not comfortable with the accompanying risks.

- Investors may not get back the value of their original investment.
- The value of the Fund may rise or fall. You may lose some or all of your investment depending on the performance of the underlying securities. Factors that may affect the performance of these securities include, without limitation, market risks, fluctuations in interest rates, political instability, exchange controls, changes in taxation and foreign investment policies. Some of the key risks associated with the Fund are described below:
  - Market risk Potential or actual losses arising from adverse changes in market prices of securities.
  - Liquidity risk Potential or actual losses arising from the Fund's inability to convert its assets into cash immediately at minimal cost.
- ✤ THE UIT FUND IS NOT A DEPOSIT AND IS NOT INSURED BY THE PHILIPPINE DEPOSIT INSURANCE CORPORATION (PDIC)
- ✤ THE RETURNS CANNOT BE GUARANTEED AND HISTORICAL NAVPU IS FOR ILLUSTRATION OF NAVPU MOVEMENTS / FLUCTUATIONS ONLY
- WHEN REDEEMING, THE PROCEEDS MAY BE WORTH LESS THAN THE ORIGINAL INVESTMENT AND ANY LOSSES WILL BE SOLELY FOR THE ACCOUNT OF THE CLIENT
- THE TRUSTEE IS NOT LIABLE FOR ANY LOSS UNLESS UPON WILLFUL DEFAULT, BAD FAITH OR GROSS NEGLIGENCE

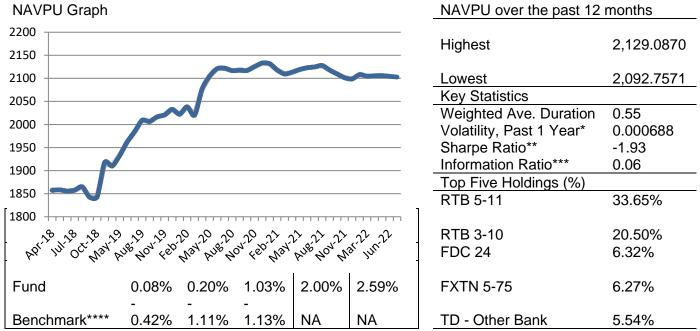
 Credit risk – Potential or actual losses arising from inability of borrower to pay principal and/or interest in a timely manner on loans, bonds and other debt securities.

These are the principal risk factors which may affect the performance of the Fund. If you would like more information before you invest, please consult the most recent Declaration of Trust (DOT). The rights and duties of the investor are in the DOT.

• The Fund employs a risk management policy based on duration. Duration measures the sensitivity of NAVPU to interest rate movements. As interest rates rise, bond prices fall. The higher the duration, the more the NAVPU will fluctuate in relation to changes in interest rates.

## FUND PERFORMANCE AND STATISTICS AS OF 29 July 2022

#### (Purely for reference purposes and is not a guarantee of future results)



\*Volatility measures the degree to which the Fund fluctuates on a daily basis vis-à-vis its average return over a period of time. \*\*Sharpe Ratio is used to characterize how well the return of a Fund compensates the investor for the level of risk taken. The higher the number, the better.

\*\*\*Information Ratio measures reward-to-risk efficiency of the portfolio relative to the benchmark. The higher the number, the higher the reward per unit of risk.

\*\*\*\*New benchmark approved October 31, 2019

#### **OTHER DISCLOSURES**

RELATED PARTY TRANSACTIONS. The Fund has deposit placements with EastWest bank amounting to P4 million and a bond investment in Filinvest Development Corp amounting to P9 million. The investment outlets were approved by the Board of Directors. All related party transactions are conducted on a best execution and arm's length basis.

OUTLOOK AND STRATEGY. Local yields closed lower as demand surged in the long-end part of the curve as market players repositioned amid global growth fears. US GDP clocked in at -0.9%, contracting for the second straight quarter, pushing fears for recession. Local GDP clocked in at 7.4%, slightly lower than 7.5% market forecast. Meanwhile, local July inflation printed at 6.4%, higher than the 6.1% June inflation. As inflation is still elevated globally, central banks are still in a monetary tightening stance. Pressure in shorter dated bonds may still be seen amid central bank rate hikes, but demand in the long-end is supported as investors price in global growth slowdown. The Fund looks to invest in liquid fixed income securities and maintain portfolio duration within acceptable levels.

PROSPECTIVE INVESTMENTS. The Fund's prospective investments include securities issued by or guaranteed by the Philippine government, marketable fixed income securities issued by corporations and traded in an organized exchange, securities issued by or guaranteed by any government of a foreign country or any political subdivision of a foreign country, securities issued by any supranational entity, loans traded in an organized exchange, savings and time deposits in any bank or financial institution, and other tradable investment outlets categories as the BSP may allow.



## EASTWEST DOLLAR INTERMEDIATE TERM BOND FUND KEY INFORMATION AND INVESTMENT DISCLOSURE STATEMENT

#### For the Month 29 July 2022

40 Marsh 0005	(NAVPU):	
40 Manah 0005		
18 March 2005	Total Fund NAV:	USD 2.088 million
USD 2,000	Dealing Day:	Daily, up to 12 noon
USD 200	Redemption Settlement:	3 banking days from date of redemption
30 calendar days	Early Redemption Charge:	USD 10.00 or 0.25% of the amount withdrawn, whichever is higher
15% Final Tax	Valuation:	Marked-to-Market
	USD 200 30 calendar days	USD 200 Redemption Settlement: 30 calendar days Early Redemption Charge:

Trustee Fee:	Custodianship Fee:	External Audit Fee:	Other Fees:
0.043059%	0.007029%	0.027383%	0.0000%
EastWest Bank – TAMG	LAND BANK	SGV	

\*Ratio of expense to the quarter's average daily net asset value.

## INVESTMENT OBJECTIVE AND STRATEGY

The Fund aims to achieve for its participants the potential to earn enhanced intermediate-term returns by investing in sovereign bonds issued by the Republic of the Philippines and other countries, corporate notes and bonds, term deposits and other tradable instruments. The Fund maintains a total portfolio duration of up to three years. The Fund's benchmark is the 25% Bloomberg EM USD Sovereign: Philippines Total Return Index + 75% Average Philippine US Dollar Savings Deposit Rate.

## **CLIENT SUITABILITY**

ELIND EACTO

A client profiling process should be performed prior to participating in the Fund to guide the prospective investor if the Fund is suited to his/her investment objectives and risk tolerance. Clients are advised to read the Declaration of Trust/Plan Rules of the Fund, which may be obtained from the Trustee, before deciding to invest.

The Fund is suitable for investors who:

- Have a moderate risk appetite
- Are looking for capital growth over an investment time horizon of at least three years

## KEY RISKS AND RISK MANAGEMENT

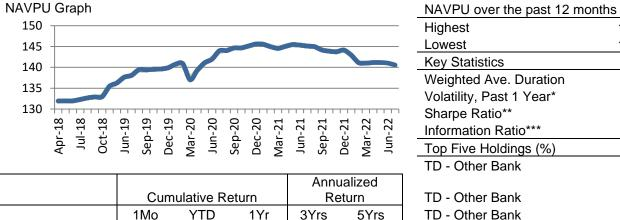
## You should not invest in this Fund if you do not understand or are not comfortable with the accompanying risks.

- Investors may not get back the value of their original investment.
- The value of the Fund may rise or fall. You may lose some or all of your investment depending on the performance of the underlying securities. Factors that may affect the performance of these securities include, without limitation, market risks, fluctuations in interest rates, political instability, exchange controls, changes in taxation and foreign investment policies. Some of the key risks associated with the Fund are described below:
  - Market risk Potential or actual losses arising from adverse changes in market prices of securities.
  - Liquidity risk Potential or actual losses arising from the Fund's inability to convert its assets into cash immediately at minimal cost.
  - Credit risk Potential or actual losses arising from inability of borrower to pay principal and/or interest in a timely manner on loans, bonds and other debt securities.
- ✤ THE UIT FUND IS NOT A DEPOSIT AND IS NOT INSURED BY THE PHILIPPINE DEPOSIT INSURANCE CORPORATION (PDIC)
- ✤ THE RETURNS CANNOT BE GUARANTEED AND HISTORICAL NAVPU IS FOR ILLUSTRATION OF NAVPU MOVEMENTS / FLUCTUATIONS ONLY
- ✤ WHEN REDEEMING, THE PROCEEDS MAY BE WORTH LESS THAN THE ORIGINAL INVESTMENT AND ANY LOSSES WILL BE SOLELY FOR THE ACCOUNT OF THE CLIENT
- THE TRUSTEE IS NOT LIABLE FOR ANY LOSS UNLESS UPON WILLFUL DEFAULT, BAD FAITH OR GROSS NEGLIGENCE

These are the principal risk factors which may affect the performance of the Fund. If you would like more information before you invest, please consult the most recent Declaration of Trust (DOT). The rights and duties of the investor are in the DOT.

The Fund employs a risk management policy based on duration. Duration measures the sensitivity of NAVPU to interest rate movements. As interest rates rise, bond prices fall. The higher the duration, the more the NAVPU will fluctuate in relation to changes in interest rates.

## FUND PERFORMANCE AND STATISTICS AS OF 29 July 2022 (Purely for reference purposes and is not a guarantee of future results)



\_

2.50%

3.04%

-0.33%

1.23%

			Highest	145.2210
			Lowest	140.5472
			Key Statistics	
			Weighted Ave. Duration	0.06
			Volatility, Past 1 Year*	0.00072
			Sharpe Ratio**	-0.07
Sep-20 Dec-20 Mar-21 Jun-21 Sep-21 Dec-21 Jun-22 Jun-22			Information Ratio***	-0.06
			Top Five Holdings (%)	
_		_	TD - Other Bank	14.38%
	Annu	ualized		
Return	Return Return		TD - Other Bank	14.12%
1Yr	3Yrs	5Yrs	TD - Other Bank	13.16%
-3.13%	0.61%	1.23%	TD - Other Bank	11.97%
-2.89%	NA	NA	TD - Own Bank	9.79%

\*Volatility measures the degree to which the Fund fluctuates on a daily basis vis-à-vis its average return over a period of time. \*\*Sharpe Ratio is used to characterize how well the return of a Fund compensates the investor for the level of risk taken. The higher the number, the better.

\*\*\*Information Ratio measures reward-to-risk efficiency of the portfolio relative to the benchmark. The higher the number, the higher the reward per unit of risk.

# **OTHER DISCLOSURES**

Fund

Benchmark

RELATED PARTY TRANSACTIONS. The Fund has deposits with EastWest Bank amounting to \$204,703. The investment outlets were approved by the Board of Directors. Moreover, all related party transactions are conducted on a best execution and arm's length basis.

OUTLOOK AND STRATEGY. US GDP clocked in at -0.9%, contracting for the second straight quarter, pushing fears for recession. As inflation is still elevated, the US Fed is seen to maintain its aggressive monetary policy stance. Pressure in shorter dated bonds may still be seen amid central bank rate hikes, but demand in the long-end is supported as investors price in global growth slowdown. The Fund looks to invest in liquid fixed income securities and maintain portfolio duration within acceptable levels.

PROSPECTIVE INVESTMENTS. The Fund's prospective investments include securities issued by or guaranteed by the Philippine government, marketable fixed income securities issued or guaranteed by corporations and traded in an organized exchange, securities issued or guaranteed by any government of foreign country or any political subdivision of foreign country, securities issued or guaranteed by any supranational entity, loans traded in an organized exchange, savings and time deposits in any bank of financial institution, and other tradable investment outlets categories as the BSP may allow.



## EASTWEST PSEI TRACKER FUND KEY INFORMATION AND INVESTMENT DISCLOSURE STATEMENT

## For the Month 31 July 2022

## **FUND FACTS**

Classification:	PSEi Tracker Fund	Net Asset Value per Unit (NAVpU):	Php 91.6465
Launch Date:	December 1, 2015	Total Fund NAV:	Php 6,183.433 million
Min. Initial Investment:	Php10,000.00	Dealing Day:	Daily, up to 12 noon
Min. Additional Investment:	Php1,000.00	Redemption Settlement:	4 banking days from date of redemption
Min. Holding Period:	30 calendar days	Early Redemption Charge:	Php500 or 0.25% of the redemption amount, whichever is higher
Applicable Tax:	20% final tax on interest income from fixed income, money market investments	Valuation:	Marked-to-Market

#### FEES\*

Trustee Fee:	Custodianship Fee:	External Audit Fee:	Other Fees:
0.064550%	0.027607%	0.000471%	0.000211%
EastWest Bank - Trust & Asset	HSBC	SGV	
Management Group			

\*Ratio of expense to the quarter's average daily net asset value.

# INVESTMENT OBJECTIVE AND STRATEGY

The Fund seeks to achieve investment returns that track the performance of the Philippine Stock Exchange Index (PSEi) by investing in a diversified portfolio of stocks comprising the PSEi in the same weights as the index. The Fund will be passively managed by EW Trust & Asset Management Group.

## CLIENT SUITABILITY

Client profiling process should be performed prior to participating in the Fund to guide the prospective investor if the Fund is suited to his/her investment objectives and risk tolerance. Clients are advised to read the Declaration of Trust/Plan Rules of the Fund, which may be obtained from the Trustee, before deciding to invest.

• The Fund is ideal for investors who: (a) have high risk appetite; and (b) are looking for capital growth with a long-term investment horizon of at least ten (10) years.

## KEY RISKS AND RISK MANAGEMENT

You should not invest in this Fund if you do not understand or are not comfortable with the accompanying risks.

- Investors may not get back the value of their original investment upon redemption.
- The value of the Fund may rise or fall. You may lose some or all of your investment depending on the performance of the underlying securities. Factors that may affect the performance of these securities include, without limitation,
- \* THE UIT FUND IS NOT A DEPOSIT AND IS NOT INSURED BY THE PHILIPPINE DEPOSIT INSURANCE CORPORATION (PDIC).
- ✤ THE RETURNS CANNOT BE GUARANTEED AND HISTORICAL NAVPU IS FOR ILLUSTRATION OF NAVPU MOVEMENTS / FLUCTUATIONS ONLY.
- ✤ WHEN REDEEMING, THE PROCEEDS MAY BE WORTH LESS THAN THE ORIGINAL INVESTMENT AND ANY LOSSES WILL BE SOLELY FOR THE ACCOUNT OF THE CLIENT.
- THE TRUSTEE IS NOT LIABLE FOR ANY LOSS UNLESS UPON WILLFUL DEFAULT, BAD FAITH OR GROSS NEGLIGENCE.

market risks, fluctuations in interest rates, political instability, exchange controls, changes in taxation and foreign investment policies. Some of the key risks associated with the Fund are described below:

- Market risk Potential or actual losses arising from adverse changes in market prices of securities.
- Liquidity risk Potential or actual losses arising from the Fund's inability to convert its assets into cash immediately at minimal cost.
- Index Tracking risk Potential or actual losses arising from not being able to achieve a level of return that matches the index being tracked by the fund.
- These are the principal risk factors which may affect the performance of the Fund. If you would like more information before you invest, please consult the most recent Declaration of Trust (DOT). The rights and duties of the investor are in the DOT.

## FUND PERFORMANCE AND STATISTICS AS OF 31 JULY 2022 (Purely for reference purposes and is not a guarantee of future results)

NAVPU Graph 1200

NAVPU over the past 12 months	
Highest	107.7869
Lowest	88.0735

2000 200 2000 2	
00 00 Fund Benchmark 00	
0 - Fund Benchmark	<u> </u>
Pund Benchmark	
0	
0	
Jul-19 Jan-20 Jan-20 Jul-20 Jul-21 Jul-21 Jul-21 Jul-21 Jan-22 Jan-22 Apr-22	Jul-22 <sup>–</sup>
ul Jar Ap Jar Ap Jar Ap	٦U

Key Statistics	
Volatility, Past 1 Year*	0.01
Sharpe Ratio**	0.04
Tracking Error***	0.0004

							Top Ten Holdings (%)	
Func	<b>—</b> k	Benchm	nark				SM Investments Corporation	13.29
				-	-		SM Prime Holdings, Inc.	11.59
Apr-20 Jul-20	Oct-20 Jan-21	Apr-21 Jul-21	Oct-21	Jan-22	Apr-22	Jul-22	BDO Unibank, Inc. International Container Terminal	6.84
4	0 -	۲ ک	0	<b>–</b>	∢		Services, Inc.	5.98
							Bank of the Philippine Islands	5.97
							Ayala Land Inc.	5.86
							Ayala Corporation	5.12
	Cumulat	ive					JG Summit Holdings, Inc.	4.59
1Mo	YTD	1Y	′r		3Y	r	PLDT Inc.	4.48
2.21%	-13.469	% 1.35	5%	-	20.3	9%	Aboitiz Equity Ventures Inc.	4.03
2.61%	-13.889	% 0.73	3%	-	18.7	5%		

\*Volatility measures the degree to which the Fund fluctuates on a daily basis vis-à-vis its average return over a period of time.

\*\*Sharpe Ratio is used to characterize how well the return of a Fund compensates the investor for the level of risk taken. The higher the number, the better.

\*\*\*Tracking error is a measure of the deviation of the Fund's returns from the benchmark. The lower the number, the better.

#### **OTHER DISCLOSURES**

Returns

Benchmark

Fund

RELATED PARTY TRANSACTIONS. The Fund has deposits with EastWest Bank amounting to P7.5 million. These investment outlets were approved by the Board of Directors. Likewise, all related party transactions are conducted on best execution and arm's length basis.

OUTLOOK AND STRATEGY. The Philippine Stock Exchange Index slightly gained as investors pressed the risk-on button following the latest US Fed policy meeting. A few beat 2Q corporate earnings report also supported the market. We expect the index to remain vulnerable to external news, economic data releases and foreign fund outflows.

PROSPECTIVE INVESTMENT. The Fund's prospective investments, depending on availability and market development, may include but are not limited to, stocks in the Philippine Stock Exchange Index, Time Deposits, Government Securities and tradable fixed income securities issued by local financial institutions or private corporations.



#### EASTWEST PHILEQUITY FEEDER FUND KEY INFORMATION AND INVESTMENT DISCLOSURE STATEMENT

#### For the Month 31 July 2022

## **FUND FACTS**

Classification:	Equity Feeder Fund	Net Asset Value per Unit (NAVpU):	Php 851.0676					
Launch Date:	October 29, 2014	Total Fund NAV:	Php 260.947 million					
Min. Initial Investment:	Php10,000.00	Dealing Day:	Daily, up to 12 noon					
Min. Additional Investment:	Php1,000.00	Redemption Settlement:	4 banking days from date of redemption					
Min. Holding Period:	30 calendar days	Early Redemption Charge:	Php500 or 0.25% of the redemption amount, whichever is higher					
Applicable Tax:	20% final tax on interest income from fixed income, money market investments	Valuation:	Marked-to-Market					
FEES*								
Trustee Fee: 0.086109% EastWest Bank - Trust &	Custodianship Fe 0.000000% Asset	ee: External Audit Fee: 0.011031% SGV	Other Fees: 0.000000%					

 Management Group

 \*Ratio of expense to the quarter's average daily net asset value.

## INVESTMENT OBJECTIVE AND STRATEGY

The Fund, operating as a feeder fund, intends to achieve for its participants long-term capital appreciation through investing primarily in a portfolio of listed Philippine equities. The Fund aims to match or exceed the return of the Philippine Stock Exchange Index (PSEi). Toward this end, the Fund shall invest all or substantially its assets in the Philequity Fund, Inc.

# CLIENT SUITABILITY

Client profiling process should be performed prior to participating in the Fund to guide the prospective investor if the Fund is suited to his/her investment objectives and risk tolerance. Clients are advised to read the Declaration of Trust/Plan Rules of the Fund, which may be obtained from the Trustee, before deciding to invest.

• The Fund is suitable for investors who: (a) have high risk appetite; and (b) are looking for capital growth over an investment time horizon of at least 5 years through a managed portfolio of equity securities.

#### **KEY RISKS AND RISK MANAGEMENT**

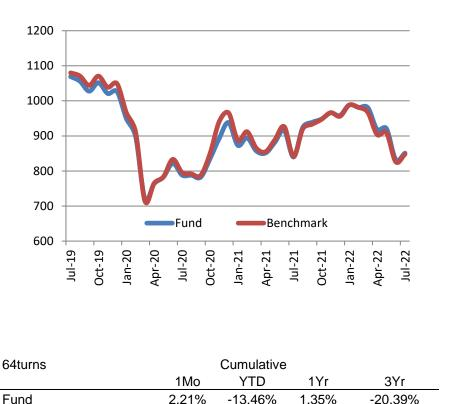
## You should not invest in this Fund if you do not understand or are not comfortable with the accompanying risks.

- The target fund, Philequity Fund, employs a risk management policy based on appropriate diversification of investments intended to generate long term appreciation of the Fund.
- Investors may not get back the value of their original investment upon redemption.
- The value of the Fund may rise or fall. You may lose some or all of your investment depending on the performance of the underlying securities. Factors that may affect the performance of these securities include, without limitation, market risks, fluctuations in interest rates, political instability, exchange controls, changes in taxation and foreign investment policies. Some of the key risks associated with the Fund are described below:
- ✤ THE UIT FUND IS NOT A DEPOSIT AND IS NOT INSURED BY THE PHILIPPINE DEPOSIT INSURANCE CORPORATION (PDIC).
- THE RETURNS CANNOT BE GUARANTEED AND HISTORICAL NAVPU IS FOR ILLUSTRATION OF NAVPU MOVEMENTS / FLUCTUATIONS ONLY.
- ✤ WHEN REDEEMING, THE PROCEEDS MAY BE WORTH LESS THAN THE ORIGINAL INVESTMENT AND ANY LOSSES WILL BE SOLELY FOR THE ACCOUNT OF THE CLIENT.
- THE TRUSTEE IS NOT LIABLE FOR ANY LOSS UNLESS UPON WILLFUL DEFAULT, BAD FAITH OR GROSS NEGLIGENCE.

- Counterparty risk Potential or actual losses arising from risks particular to a feeder fund arrangement, as the fund is significantly dependent upon the target fund's communicated investment strategy including excessive concentration as well as timing of data transmittal.
- Market risk Potential or actual losses arising from adverse changes in market prices of securities.
- Liquidity Risk Potential or actual losses arising from the Fund's inability to convert its assets into cash immediately at minimal cost.
- These are the principal risk factors which may affect the performance of the Fund. If you would like more information before you invest, please consult the most recent Declaration of Trust (DOT). The rights and duties of the investor are in the DOT.

### FUND PERFORMANCE AND STATISTICS AS OF 31 JULY 2022

(Purely for reference purposes and is not a guarantee of future results) NAVPU Graph



-13.88%

2.61%

lts)		
	NAVPU over the past 12 months	
	Highest	1,005.9904
	Lowest	824.1830
	Key Statistics	
	Volatility, Past 1 Year*	0.01
	Sharpe Ratio**	0.03
	Information Ratio***	0.16
	Portfolio Composition (%)	
	PhilEquity Fund	99.26
	PhilEquity Fund Top Ten Holdings (%	)
	SM Investments Corp.	12.0
	SM Prime Holdings	8.0
	BDO Unibank, Inc.	7.3
	Int'I. Container Terminal Services	
	Inc.	7.2
	Bank of the Philippine Islands	6.0
	Ayala Land Inc.	5.6
	PLDT Inc.	5.4
	Ayala Corporation	5.2
	Aboitiz Equity Ventures	4.7
	JG Summit Holdings Inc.	4.0

\*Volatility measures the degree to which the Fund fluctuates on a daily basis vis-à-vis its average return over a period of time. \*\*Sharpe Ratio is used to characterize how well the return of a Fund compensates the investor for the level of risk taken. The higher the

0.73%

number, the better.

Benchmark

\*\*\*Information Ratio measures reward-to-risk efficiency of the portfolio relative to the benchmark. The higher the number, the higher the reward per unit of risk.

-18.75%

#### OTHER DISCLOSURES

RELATED PARTY TRANSACTIONS. The Fund's target fund (PhilEquity Fund, Inc.) has holdings of East West Banking Corporation common shares.

OUTLOOK AND STRATEGY. Local stocks slightly gained as investors pressed the risk-on button following the latest US Fed policy meeting. A few beat 2Q corporate earnings report also supported the market. We expect the stock market to remain vulnerable to external news, economic data releases and foreign fund outflows.

PROSPECTIVE INVESTMENT. The Fund's prospective investments, depending on availability and market development, may include but are not limited to, PhilEquity Fund, Time Deposits, Government Securities and tradable fixed income securities issued by local financial institutions or private corporations. Investment in the PhilEquity Fund may amount up to 100% of total assets but shall not fall below 90% of total assets of the Fund.



#### EASTWEST S&P 500 INDEX EQUITY FEEDER FUND KEY INFORMATION AND INVESTMENT DISCLOSURE STATEMENT

#### For the Month 31 July 2022

Classification:	Equity F	Feeder Fund	Net Asset Value per Unit (NAVpU):		US	USD 144.3697	
Launch Date:	April 23	, 2020	Total Fund NAV:		US	USD 2.202 million	
Min. Initial Investment:	USD 50	0.00	Dea	Dealing Day:		Daily, up to 12 noon	
Min. Additional Investment:	USD 20	0.00	Re	Redemption Settlement:		5 banking days from date of redemption	
Min. Holding Period:	30 calendar days		Ear	Early Redemption Charge:		USD 10 or 0.25% of the redemption amount, whichever is higher	
Applicable Tax: income 30% wi		al tax on interest from fixed income, market investments, thholding tax on target lividends		Valuation:		Marked-to-Market	
EES*							
Trustee Fee:		Custodianship Fee:		External Audit Fee:		Other Fees:	
0.043047%		0.00000%		0.035639%		0.002586%	
EastWest Bank – Trust & Asset				SGV			
Management Group	1						

\*Ratio of expense to the quarter's average daily net asset value.

#### INVESTMENT OBJECTIVE AND STRATEGY

The Fund, operating as a feeder fund, intends to achieve for its investors long-term capital appreciation through investing primarily in a portfolio of listed United States of America equities. The Fund aims to match or exceed the return of the S&P 500 Index (SPX). Toward this end, the Fund shall invest all or substantially its assets in the iShares Core S&P 500 Exchange Traded Fund (ETF). **CLIENT SUITABILITY** 

# Client profiling process should be performed prior to participating in the Fund to guide the prospective investor if the Fund is suited to his/her investment objectives and risk tolerance. Clients are advised to read the Declaration of Trust/Plan Rules of the Fund, which may be obtained from the Trustee, before deciding to invest.

The Fund is suitable for investors who: (a) have high risk appetite; and (b) are looking for capital growth over an investment time horizon of at least 5 years through a managed portfolio of equity securities.

#### KEY RISKS AND RISK MANAGEMENT

#### You should not invest in this Fund if you do not understand or are not comfortable with the accompanying risks.

- The target fund, iShares Core S&P 500 Exchange Traded Fund, employs a risk management policy based on appropriate diversification of investments intended to generate long term appreciation of the Fund.
- Investors may not get back the value of their original investment upon redemption.
- The value of the Fund may rise or fall. You may lose some or all of your investment depending on the performance of the underlying securities. Factors that may affect the performance of these securities include, without limitation, market risks, fluctuations in interest rates, political instability, exchange controls, changes in taxation and foreign investment policies. Some of the key risks associated with the Fund are described below:
  - Counterparty risk Potential or actual losses arising from risks particular to a feeder fund arrangement, as the fund is significantly dependent upon the target fund's communicated investment strategy including excessive concentration as well as timing of data transmittal.
- THE UIT FUND IS NOT A DEPOSIT AND IS NOT INSURED BY THE PHILIPPINE DEPOSIT INSURANCE CORPORATION (PDIC).
- THE RETURNS CANNOT BE GUARANTEED AND HISTORICAL NAVPU IS FOR ILLUSTRATION OF NAVPU MOVEMENTS / FLUCTUATIONS ONLY.
- ✤ WHEN REDEEMING, THE PROCEEDS MAY BE WORTH LESS THAN THE ORIGINAL INVESTMENT AND ANY LOSSES WILL BE SOLELY FOR THE ACCOUNT OF THE CLIENT.
- THE TRUSTEE IS NOT LIABLE FOR ANY LOSS UNLESS UPON WILLFUL DEFAULT, BAD FAITH OR GROSS NEGLIGENCE.

EastWest Bank – Trust & Asset Management Group, 3F EastWest Corporate Center, 5<sup>th</sup> Ave. cor. 23<sup>rd</sup> St., Bonifacio Global City Taguig. Telephone Numbers: (02) 8575-3888 local 3020/3037 Website: <u>www.eastwestbanker.com</u>. For inquiries or complaints, you may contact EastWest Bank through our 24/7 Customer Service Hotline 8888-1700.

## **FUND FACTS**

- Market risk Potential or actual losses arising from adverse changes in market prices of securities.
- Liquidity Risk Potential or actual losses arising from the Fund's inability to convert its assets into cash immediately at minimal cost.

NAVPU over the past 12 months

These are the principal risk factors which may affect the performance of the Fund. If you would like more information before you invest, please consult the most recent Declaration of Trust (DOT). The rights and duties of the investor are in the DOT.

# FUND PERFORMANCE AND STATISTICS AS OF 31 JULY 2022 (Purely for reference purposes and is not a guarantee of future results) NAVPU Graph

					Highest	166.70
170					Lowest	129.13
170						
160					Key Statistics	
					Volatility, Past 1 Year*	0.01
150					Sharpe Ratio**	0.00
140				$ \mathbf{A} $	Information Ratio***	0.00
130				<b>V</b>	Portfolio Composition (%)	
					iShares Core S&P 500	
120					ETF	93.2%
110					Time Deposit	6.8%
100	Fund				iShares Core S&P 500 ETF Top Ten Holdings (%)	
White Sept Nor 18 18	L' NATIL' NAVIL'	WILL ERL W	and hat he	at in the	Apple Inc	7.16%
, 2° Ar 1°	4. 4.	, 5, 4,	12 41 4	N° ,	Microsoft Corp	6.02%
					Amazon.com, Inc	3.38%
					Tesla Inc	2.14%
					Alphabet Inc Class A	2.01%
					Alphabet Inc Class C	1.84%
					Berkshire Hathaway Inc	1.56%
leturns		Cumulative			UnitedHealth Group Inc	1.46%
	1Mo	YTD	1Yr	3Yr	Johnson & Johnson	1.32%
und	8.60%	-12.89%	-6.54%	N.A.	Nvidia Corp	1.30%
enchmark	9.11%	-13.34%	-6.03%	N.A.		

\*Volatility measures the degree to which the Fund fluctuates on a daily basis vis-à-vis its average return over a period of time.

\*\*Sharpe Ratio is used to characterize how well the return of a Fund compensates the investor for the level of risk taken. The higher the number, the better.

\*\*\*Information Ratio measures reward-to-risk efficiency of the portfolio relative to the benchmark. The higher the number, the higher the reward per unit of risk.

#### **OTHER DISCLOSURES**

RELATED PARTY TRANSACTIONS. The Fund has deposits with EastWest Bank amounting to USD918. These investment outlets were approved by the Board of Directors. Likewise, all related party transactions are conducted on best execution and arm's length basis.

OUTLOOK AND STRATEGY. US stocks made a good run last month albeit not enough to recover year-to-date losses. The rally was instigated by market expectation for a less aggressive key rate hikes by the Fed for the rest of the year as it balances inflation and growth targets. Moreover, better-than-expected 2<sup>nd</sup> quarter earnings by big tech firms attracted investors. We intend to keep a bias towards dividend-paying funds.

PROSPECTIVE INVESTMENT. The Fund's prospective investments, depending on availability and market development, may include but are not limited to, iShares Core S&P 500 ETF, Time Deposits, Government Securities and tradable fixed income securities issued by local financial institutions or private corporations. Investment in the iShares Core S&P 500 ETF may amount up to 100% of total assets but shall not fall below 90% of total assets of the Fund.